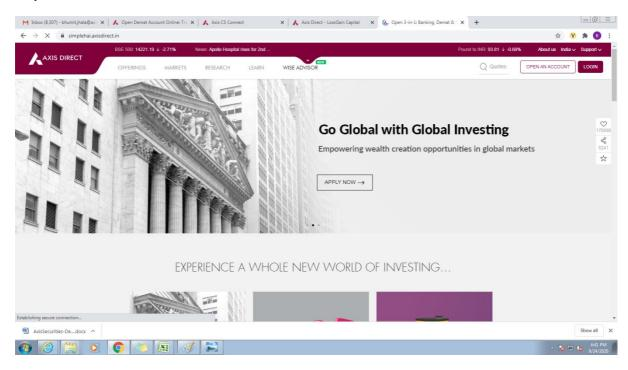
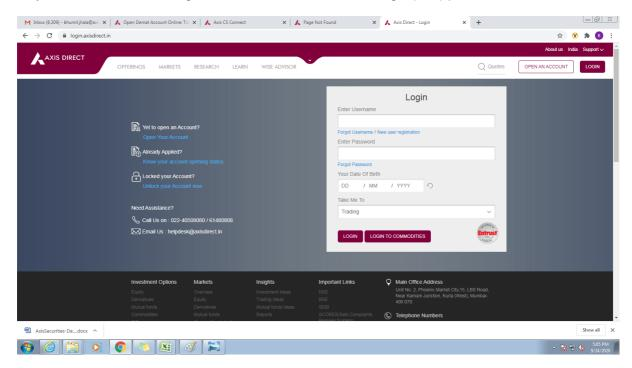


# **Video Title: FTL Process**

#### Step1: Click on the 'LOGIN' tab

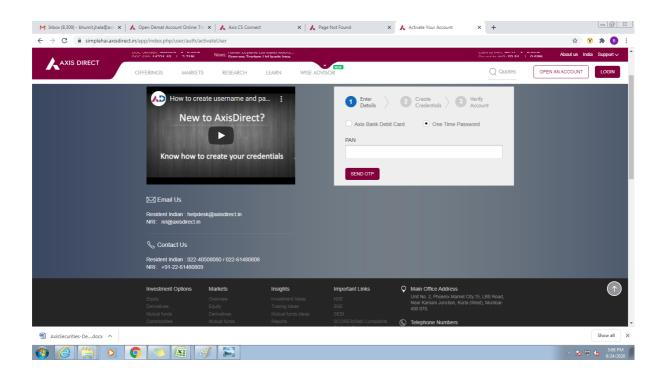


#### Step2: Click on 'New user registration' to start the First Time Login (FTL) process

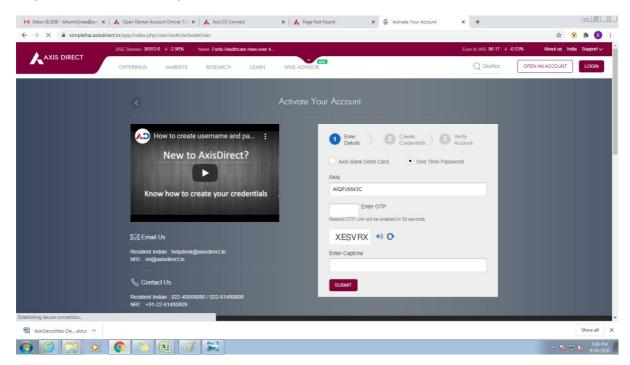




**Step3:** Step 2: Choose the **'One Time Password'** option (Please note: The OTP will be sent to the registered Email Id) and enter your PAN and click on **'SEND OTP'** 

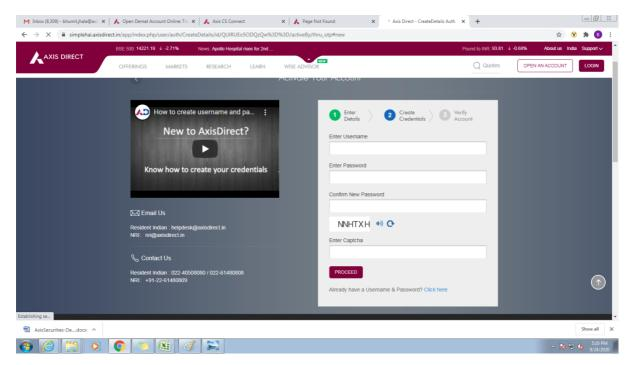


### Step4: Enter the OTP & Captcha and hit 'SUBMIT'

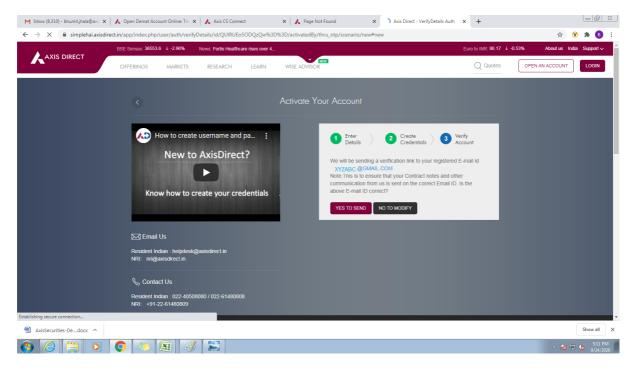




**Step5:** Enter the desired username of your choice (Please note it should be Alphanumeric with no special characters) & the password along with the Captcha and click on 'PROCEED'

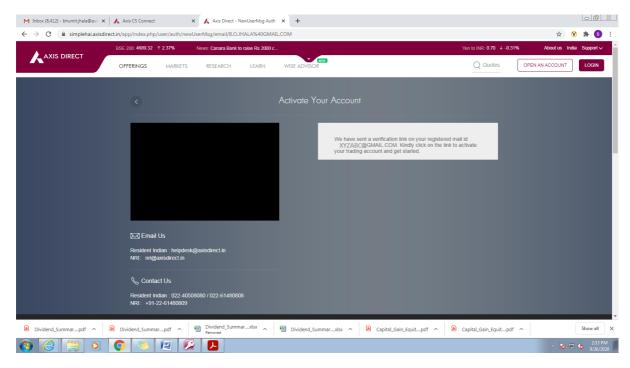


**Step6:** This asks you to verify your email ID for all kinds of communications sent by us, you can click on the **'YES TO SEND'** tab to proceed; the link to verify your E-Mail would be sent to the registered email ID showing on this screen





## Step7: Please click on the link sent on your registered Email ID with us to verify your email ID



**END**